eBuilderTracker

V 1.0.0.0 (Live a luxury life...)

eBuilderTracker is an Online Real Estate and Broker Management Software. It offers a wide variety of features which is highly required for real estate and broker. It reduce paper work and improves efficiency of your organization.

The eBuilderTracker software provides a meaningful solution for real estate and broker.

It is a total solution for real estate and brokers to manage all properties, inquiries, projects, reminders, calls, customers and more.

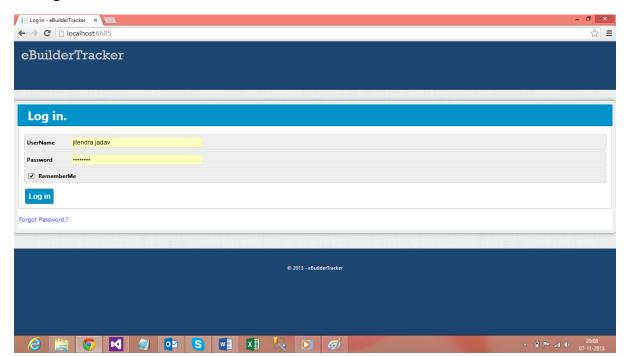
Manage your material start from initial stage to hand over. Variety of report excel, word, html, tiff, pdf, csv and more...

Fully compatible with multiple form factor you can use it through Mobile, laptop and tablet instance accessible.

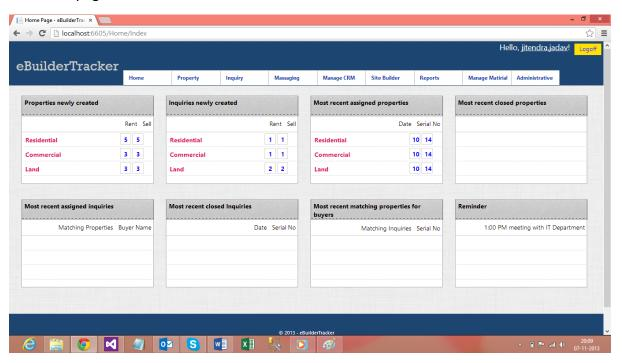
Easy to use and manage, almost everything new to manage your stuff.

It is web based software so it is accessible from anywhere. It will help to convert your organization into structured and well maintained organization. With this software where your customers can visit and search for the property and even projects you have tied up with. The eBuilderTracker is a fully dynamic product where you can also manage content of the software.

1. Login

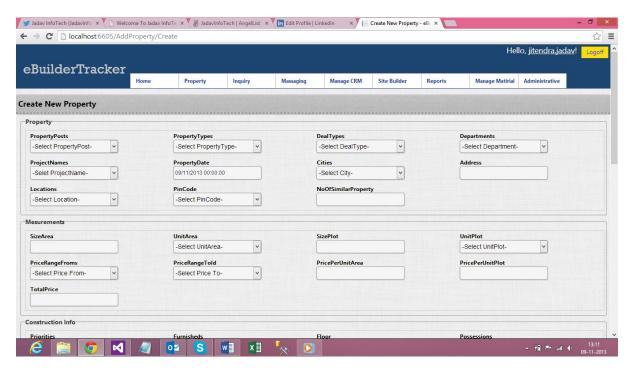


2. Home page Dashboard

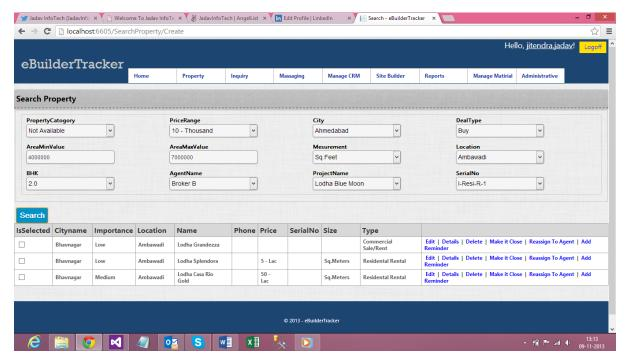


- > Instant Dashboard
- Properties added
- Inquiries added
- Properties assigned within last 10 days
- Properties closed within last 10 days
- ➤ Inquiries closed within last 10 days
- > Inquiries assigned within last 10 days
- Matching Properties for Buyers within last 10 days
- Matching Inquiries for Property within last 10 days
- > Reminder

3. Add Property

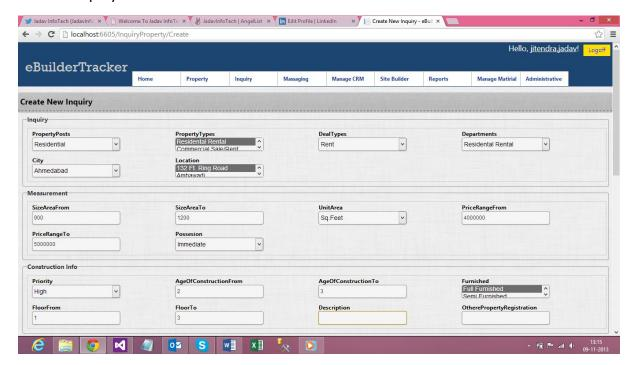


- You can create a property with all the information gathering with google map direction
- 4. Search Property

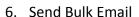


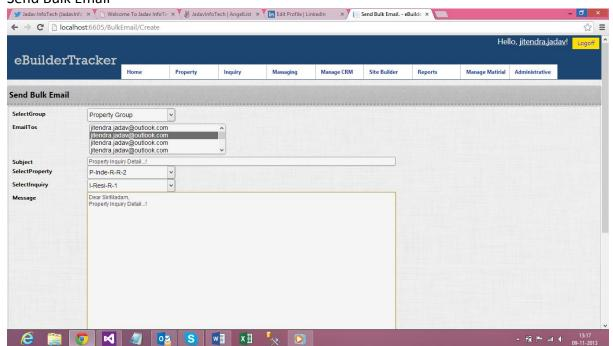
Here search criteria for filtering parameter you will get report with PDF, Excel, Tiff, XML, CSV, HTML format.

5. Add Inquiry



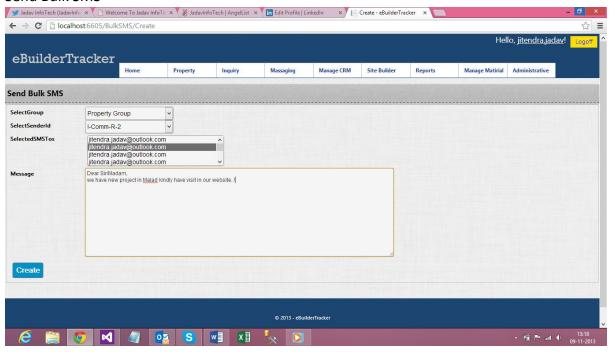
Create an Inquiry for particular requirement and keep all the inquiry for future use.





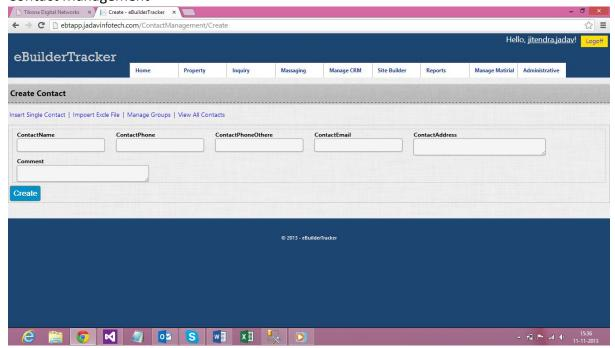
> Sending bulk email with property detail and attach any file for more information.

7. Send Bulk SMS



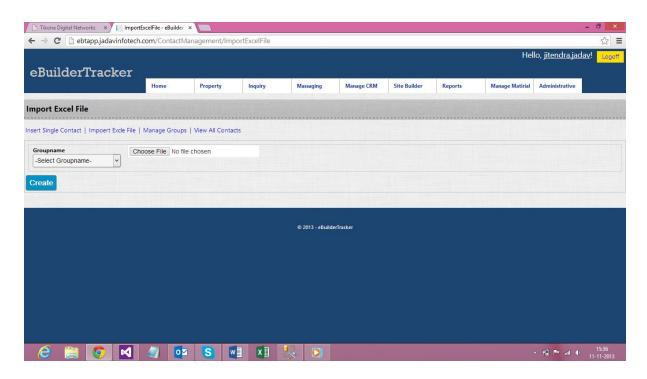
Bulk SMS send for any confirmation or acknowledgment

8. Contact Management

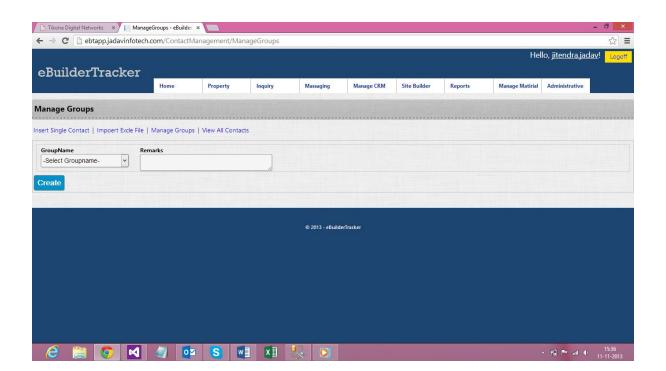


- > Insert Single contact
- Import bulk Data

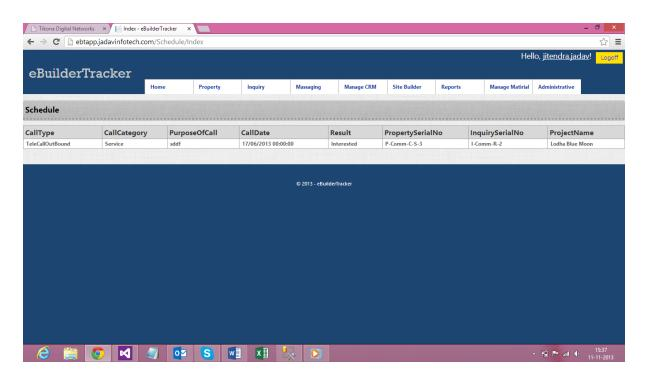
- Manage Group
- 9. Import Excel file



10. Manage Group

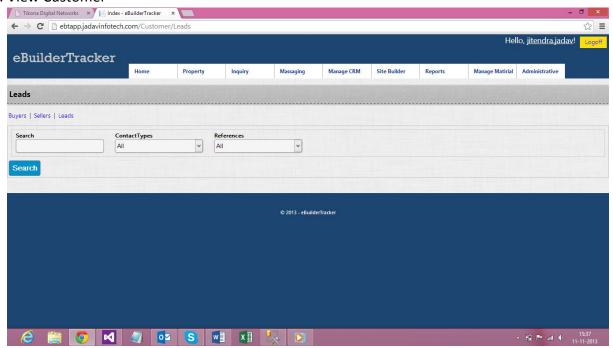


11. View Today's Schedule

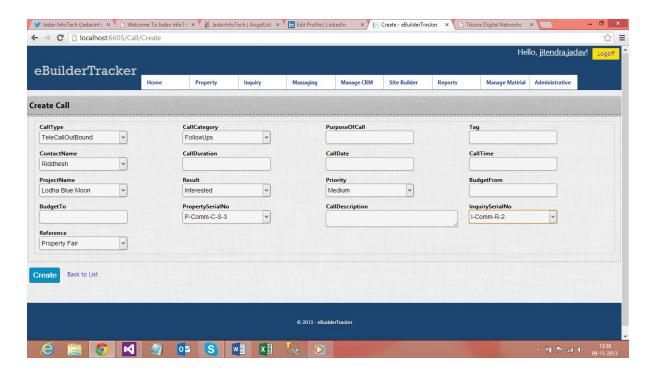


Display today's schedule particular user wise and if you admin then show all the list of user under admin

12. View Customer

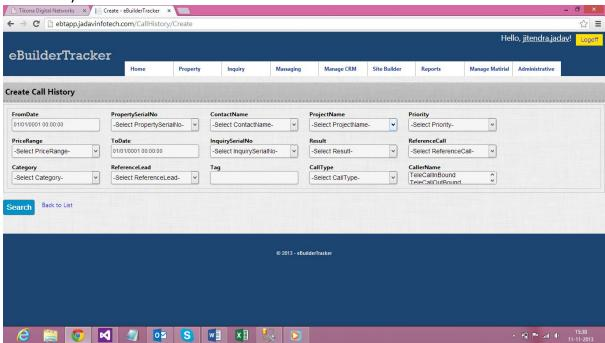


13. Add Call



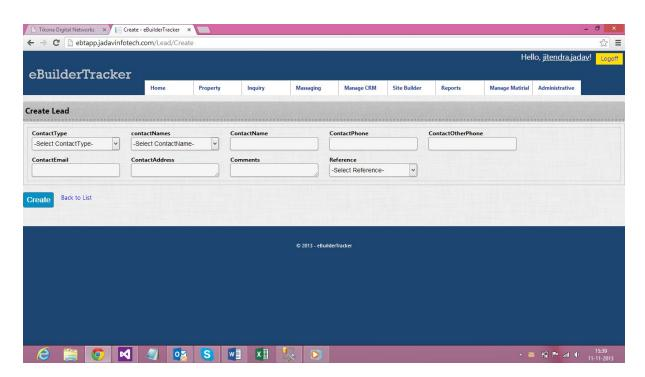
Add call for particular purpose with time and date also you can add reminder

14. Call History



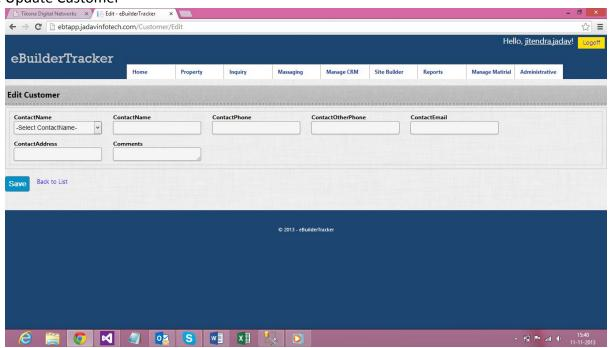
Search call history for reporting

15. Add Lead



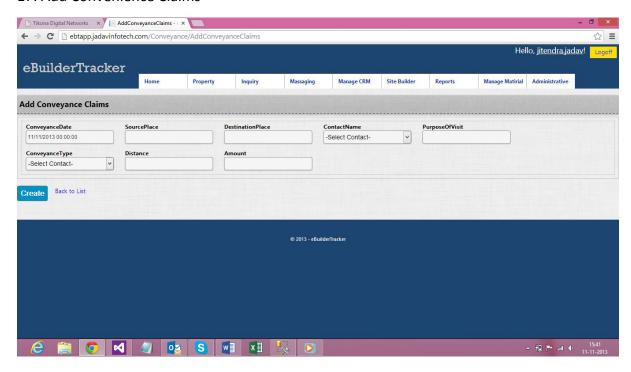
Create lead with reference

16. Update Customer



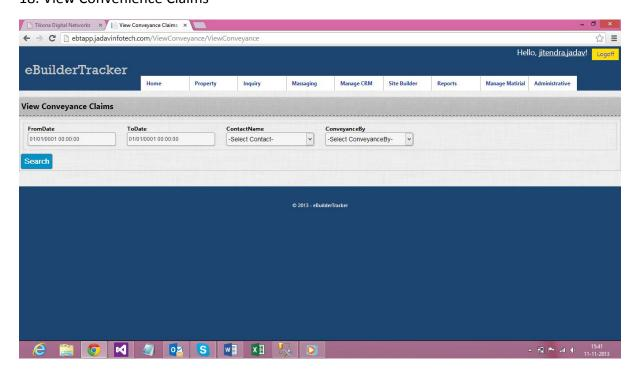
Update customer detail if any address or phone has been changed

17. Add Convenience Claims



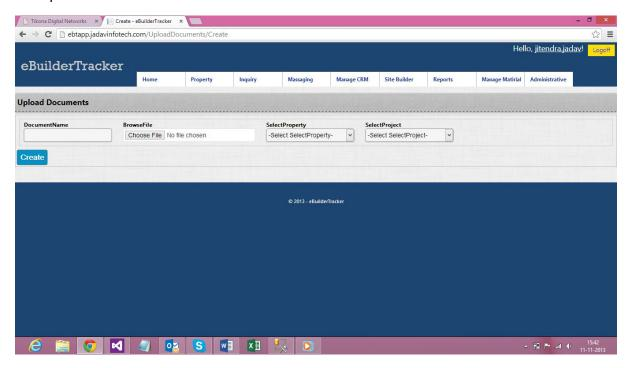
> Add Convenience claims for any employee with source to destination place and km

18. View Convenience Claims



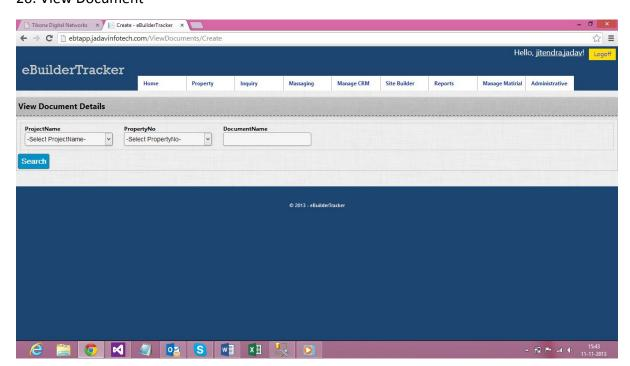
View Convenience report with parameter

19. Upload Document



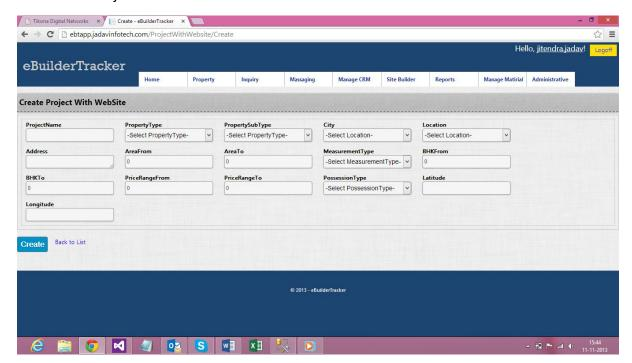
> Bulk uploading for convenience claims if you have already existing data

20. View Document



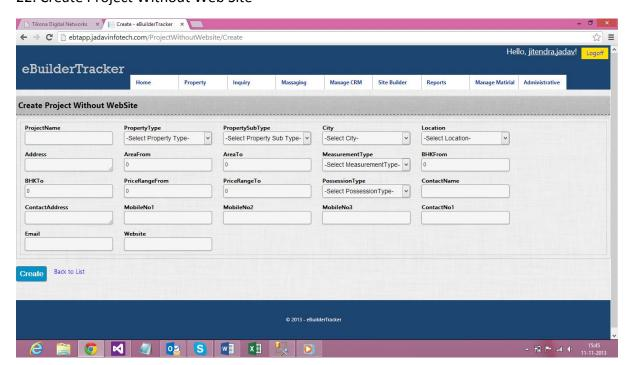
View document for updated data with reporting

21. Create Project With Web site



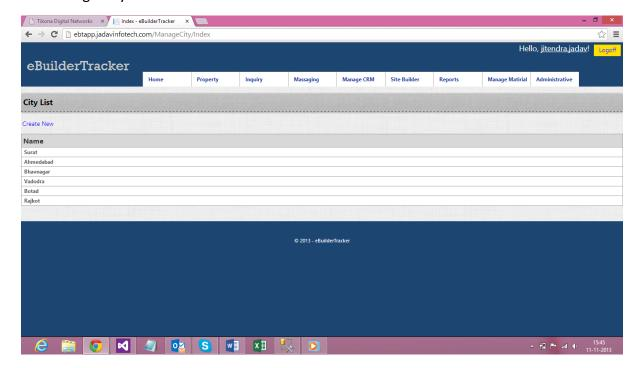
> Create project with website detail for e.g if you having a project and you want instant website for this particular project then that is possible for creating project with website

22. Create Project Without Web Site



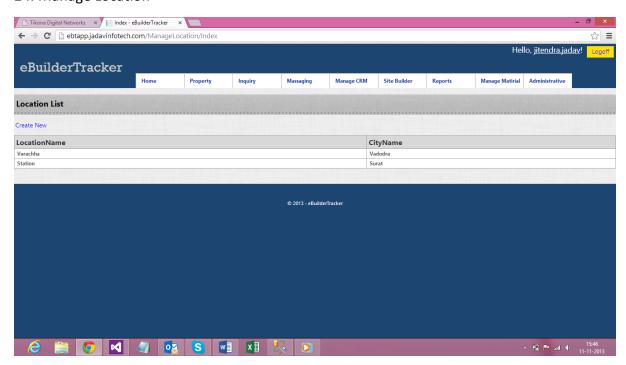
Create a project without website you can directly create project

23. Manage City



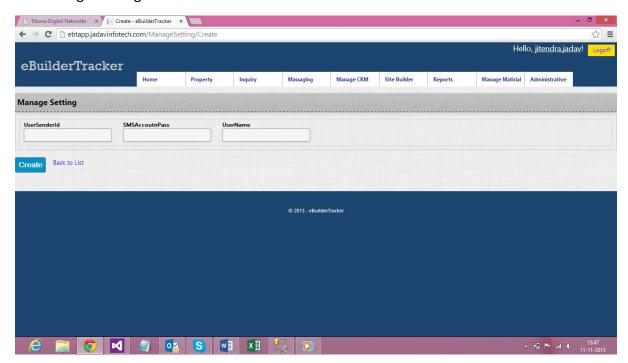
Mange your city related stuff

24. Manage Location



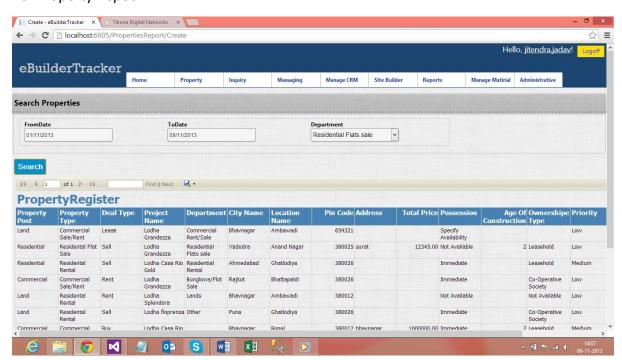
Manage your location related stuff

25. Manage Setting



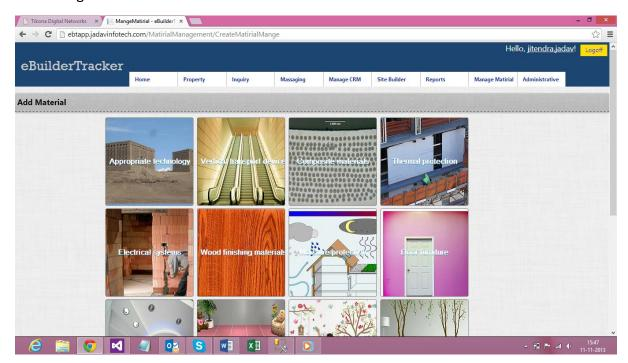
Manage setting for SMS sending and other for mailing

26. Property Repot



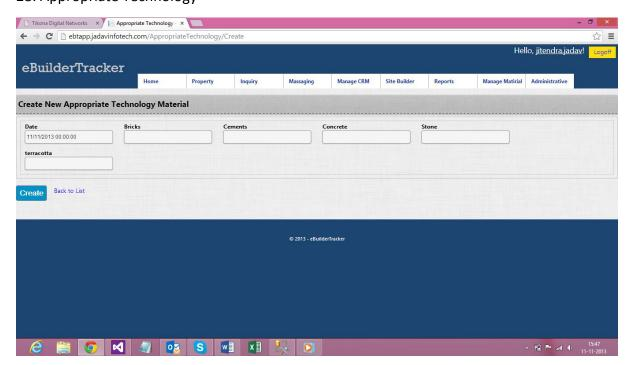
Search property for inquiry of the property

27. Manage Material



Material management is the one of the best significant of this application. Mange all the material of your company. It is one go where you can manage start from construction phase to QA department. For e.g.: door, furniture, leaf, thermal protection and everything which required for building development we will maintain all the things

28. Appropriate Technology



This will inform you how we will maintain appropriate Technology material. We have a at least 25 group of material for building row material